





Kudumbashree-National Resource Organization

Introduction to Village Poverty Reduction Plan (VPRP)

## What is VPRP

- The Village Poverty Reduction Plan(VPRP) is a community demand plan prepared by the SHG network which can be further integrated into the Gram Panchayat Development Plan (GPDP)
- This serves as the mission and plan document around which the Gram Panchayat and the SHG network work together to address the basic needs of the people
- VPRP includes demands of SHG households and demands of other vulnerable sections of the community
- This guarantees the representation of demands from all sections of the community
- Creates a fair, transparent and participatory plan

## **Components Of VPRP**

**Entitlement Plan Livelihood Plan** Public goods, services and resource 3 development Plan **Social Development Plans** 

## **Levels of Plan Preparation**

VPRP is a bottom up plan preparation for addressing the demands of the community

#### **SHG Level**

- Entitlement Plan
- Livelihood Plan

#### **VO/PLF Level**

- Consolidation of Entitlement Plan
- Consolidation of Livelihood Plan
- Public goods, services and resource development Plan
- Social Development Plan

#### **GP/VC Level**

- Prioritization and Consolidation of Entitlement Plan
- Prioritization and Consolidation of Livelihood Plan
- Prioritization and Consolidation of Public goods, services and resource development Plan
- Consolidation of Social Development Plan

### **SHG level Plan**



**VO/PLF** level plan



**GP/VC level Plan** 

Integration into GPDP



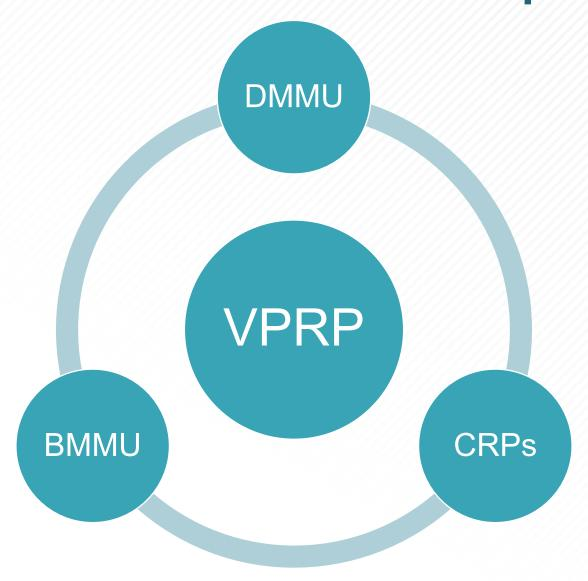
**VPRP** 





VPRP presentation and submission in West Pilak GP, Jolaibari Block, South Tripura

# Resource Persons for VPRP Plan Preparation



### STEPS OF VPRP

Concept Seeding at VO level Entitlement Plan and Livelihood Plan Preparation at SHG level VO Level Plan preparation and Consolidation GP level prioritisation and consolidation

# **VO Concept Seeding**

Facilitator	Participants	Topics covered	Duration
Community Resource Persons		Brief introduction to GPDP & VPRP	3 hours
		• Seeding the idea of Entitlement Plan	
		• Seeding the idea of Livelihood Plan	
	2 members from each	• Seeding the idea of Public goods,	
	SHG who are part of	services and resource development	
	VO Executive	• Seeding the idea of Social	
	Committee	Development Plan	
		• Finalising the dates for each plan	
		preparation at SHG/ VO level	
		Preparation of activity calendar	

# **Entitlement Plan and Livelihood Plan Preparation**

Facilitator	Participants	Topics covered	Duration
Community Resource Persons	All SHG members	<ul> <li>SHG level Entitlement Plan preparation for CSS and SSS based on the format</li> <li>Livelihood Plan preparation for farming, Animal Husbandry &amp; Micro Enterprise based on the format</li> </ul>	2 hours

# **VO Level Plan Preparation & Consolidation**

Facilitator	Participants	Topics covered	Duration
Community Resource Persons	2 members from each SHG who are part of VO Executive Committee / Any two active members from each SHG	<ul> <li>Prepare VO summary sheet of Entitlement and Livelihood Plan based on the respective SHG level data</li> <li>Attach the Entitlement formats and Livelihood formats from each SHGs along with the respective summary sheet</li> <li>Include the data of beneficiaries outside the SHG fold</li> <li>VO/village level mapping for Public goods, services and resource development demands</li> <li>Discussion on Social Development plans identification of the issues and plans/ activities to address the issue. This discussion should be based on the SDP format.</li> </ul>	4 hours  (States can decide to conduct the activities in a single day or in two different days)

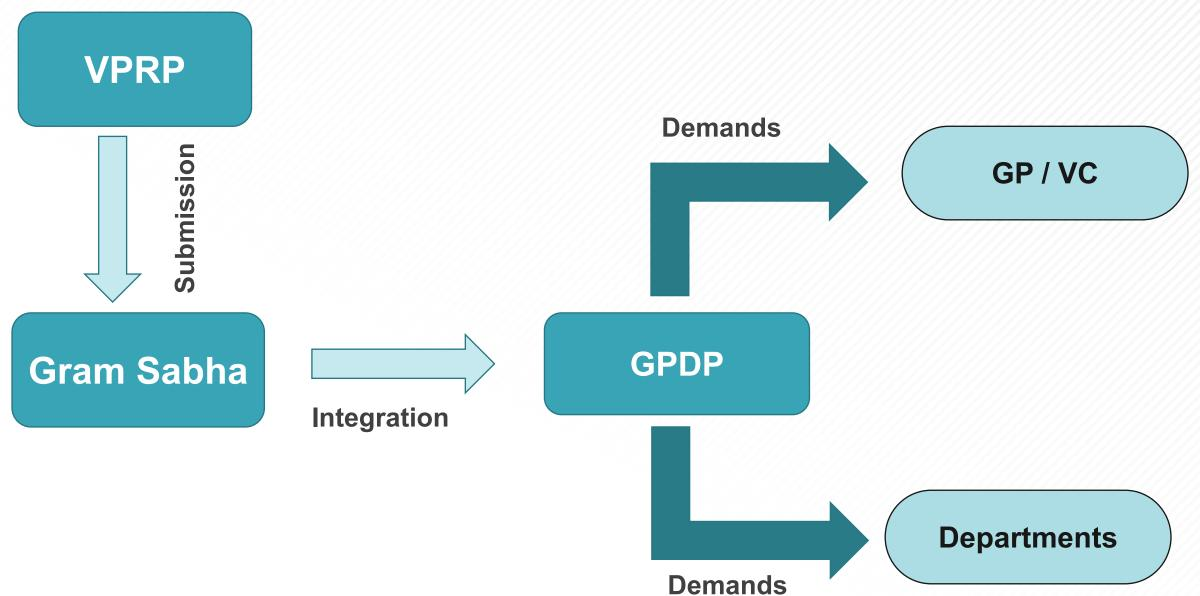
# GP level prioritisation and consolidation

Facilitator	Participants	Topics covered	Duration
Block Resource Person (Area Coordinator/Cl uster Coordinator/ PRP)assisted by Community Resource Person	At least 2 members from each VO	<ul> <li>Attach the Entitlement Plan, Livelihood Plan, Public goods, services and resource development plan of each VO together to make it as a GP plan.</li> <li>Conduct the ranking exercise and prioritise beneficiaries / demands under each plan.</li> <li>VOs who identified the same issue for SDP can be combined together.</li> </ul>	3 hours

# Involving GP/VC in the VPRP preparation process


- BMMU to organize a preparatory meeting with elected representatives of GP/VC about the VPRP process
- VO to meet with elected representatives GP/VC to discuss about the VPRP process
- Invite GP representatives/ward members for VO level plan preparation
- Updates about the VPRP process can be shared with GP in between the plan preparation process
- Gram Sabha Preparatory Activities
- Follow-up of the VPRP plan submitted

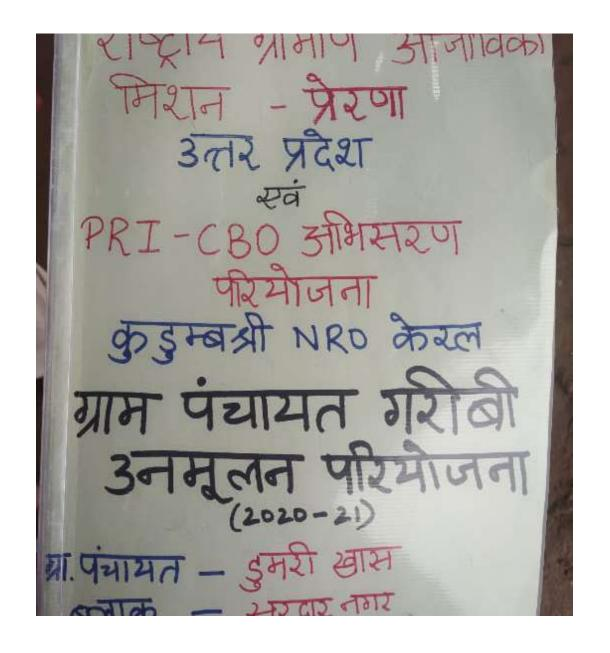
# Integration of VPRP into GPDP



#### **Final Plan Booklet of VPRP**

- Cover Page
- Index
- Basic Information details of the GP
- Present Status of the SHG network & Plan for upcoming year
  - VO level data of Present Status & Plan for upcoming year
- GP level Summary sheet of Entitlement Plan
  - VO level Summary sheet of Entitlement Plan
  - SHG level data sheet of Entitlement Plan demands
- GP level Summary sheet of Livelihood Plan
  - VO level Summary sheet of Livelihood Plan
  - SHG level data sheet of Livelihood Plan demands
- GP level Summary sheet of Public goods, services and resource development demands
  - VO level data sheet of Public goods, services and resource development demands
- Social Development Plan Proposals





### **Topics Covered Under two days of Training**

### Day 1

- SHG level Entitlement Plan & Formats
- SHG level Livelihood Plan & Formats
- VO level consolidation of Entitlement & Livelihood with formats
- Social Development Plan with example

### Day 2

- Public Goods, Services and Resource Development Plan with Formats
- GP prioritization and consolidation
- Gram Sabha
- Integration of VPRP into GPDP